GENERAL NOTES

- 1. ALL RAILING INSTALLATIONS SHALL CONFORM TO THE REQUIREMENTS OF SUPPLEMENTARY STANDARD SB-7 OF THE 2012 ONTARIO BUILDING CODE.
- 2. ALL WOOD MATERIALS TO BE S-P-F PRESSURE-TREATED WITH A WATER-BORNE PRESERVATIVE, OR UNTREATED CEDAR AS PER SB-7. GRADES AS INDICATED ON OTHER DRAWINGS.
- 3. ALL FASTENERS TO HAVE A CORROSION RESISTANT COATING AS PER SB-7, SUITABLE FOR USE WITH PRESSURE TREATED WOOD.
- 4. VERTICAL RAILS AND BALUSTERS HAVE BEEN DESIGNED IN ACCORDANCE WITH 2012 OBC AND 2015 NBCC SECTION 9.8.8.2 FOR THE FOLLOWING LOADS:
- (i) 113 LB (0.5kN) HORIZONTAL CONCENTRATED LOAD AT ANY POINT APPLIED OVER THREE BALUSTERS (COLONIAL, CLASSIC, BAROQUE, ARC, TRADITIONAL). LOAD IS APPLIED OVER TWO GLASS BALUSTERS.
- (ii) A UNIFORM VERTICAL LOAD OF 100 PLF (1.5kN/m) APPLIED TO THE TOP OF THE GUARD.
- 5. FLAT TOP RAIL IS DESIGNED TO RESIST THE FOLLOWING HORIZONTAL LOADS:
- (i) 0.5kN/m (34lb/ft) OR
- (ii) 1.0kN (225lb) CONCENTRATED LOAD AT ANY POINT, WHICHEVER GOVERNS.
- 6. DRAWINGS S-1 TO S-15 ARE FOR THE DESIGN OF THE RAILS, BALUSTERS, AND RAIL BRACKETS ONLY. ALL OTHER COMPONENTS SHALL CONFORM TO THE REQUIREMENTS OF THE ONTARIO BUILDING CODE.
- 7. METAL PICKETS SHALL NOT BE IN DIRECT CONTACT WITH PRESSURE-TREATED WOOD.
- 8. THESE DETAILS ARE FOR USE IN HOUSES AND SMALL BUILDINGS CONFORMING TO THE REQUIREMENTS OF PART 9 OF THE ONTARIO 2012 BUILDING CODE AND THE 2015 NATIONAL BUILDING CODE. THESE DETAILS ARE FOR GUARDS NOT SERVING MORE THAN 2 DWELLING UNITS.
- 9. DESIGN IS VALID UNTIL MARCH 1, 2025

COMPONENTS

- 1. LIV OUTDOOR NYLON RAIL BRACKET c/w 3-No. 10x2" STAINLESS STEEL WOOD SCREWS TO POST AND 2-No.10x2" WOOD SCREWS TO END OF RAIL.
- 2. $\frac{3}{4}$ " DIAMETER CLASSIC AND COLONIAL BALUSTER, $\frac{3}{4}$ " x_4^3 " SQUARE ESTATE BALUSTERS ALL WITH BALUSTER CONNECTORS, 1" WIDE $x\frac{1}{2}$ " FLAT TRADITIONAL BALUSTERS, 1" WIDE FLAT BAROQUE OR ARC BALUSTERS, 4" WIDE x 0.31" THICK TEMPERED GLASS BALUSTERS, ALL BY DECKORATORS.
- 3.) 4x4 POSTS (MINIMUM) ANCHORED TO FLOOR STRUCTURE IN ACCORDANCE WITH DETAIL EB-5 TO EB-6 OF SB-7 OF THE ONTARIO BUILDING CODE.
- 4.) 2x4 (FLAT) TOP RAIL FASTENED TO POSTS USING TWO 3" TOE-NAILS AS PER DETAIL EA-2 OF SB-7 OF THE ONTARIO BUILDING CODE.
- (5.) 2x4 (FLAT) TOP RAIL- NO.2 OR BETTER PRESSURE TREATED S-P-F, OR SELECT STRUCTURAL CEDAR.
- 6. FASTEN 2x4 (FLAT) RAIL TO 2x4 VERTICAL RAIL WITH 3" LONG NO.8 WOOD SCREWS AT 16" o/c. FACE SCREW FROM TOP OR TOE SCREW FROM BELOW.
- 7. 2x4 VERTICAL RAIL NO.2 OR BETTER PRESSURE TREATED S-P-F, OR SELECT STRUCTURAL CEDAR, OR 1-1/2" x 3-1/2" ALUMINUM.
- (8.) 1" x 3-1/2" CLEAR, STRAIGHT GRAIN, DARK RED MERANTI.



806 - 7015 MACLEOD TR. SW, CALGARY, All



No.	ISSUE / REVISION	YY/MM/DD

ALL RIGHTS RESERVED, PROPERTY OF MOTUS CONSULT LTD., USE OR REPRODUCTION PROHIBITED WITHOUT PRIOR WRITTEN PERMISSION.

DECKORATORS RAILING SYSTEM

GENERAL NOTES

ſE:	23-01-26	DRAWING No:
ALE:	NTS	S1
GIGNED:		
AWN:	JA	PROJECT No: 122055
/IEWED:	BB	122055

Testing for the railing system and/or components as summarized in the following drawings has been completed at Architectural Testing Inc./Intertek. The reports noted below summarize the testing and verification of the performance of individual components as well as the railing as a system.

Architectural Testing 94743.01-119-19 Architectural Testing A1047.01-119-19 Intertek K3227.01-119-19 R1 Intertek J6875.01-119-19 R1

SPECIFICATIONS

- Classic balusters (part 104.3), which are 32" tall, 3/4" diameter x 0.05" thick painted aluminum grade 6063-T6 (minimum yield strength of 25 ksi).
- Estate balusters (part 114.3), which are 32" tall, 3/4" x 3/4" square x 0.05" thick painted aluminum grade 6063-T6 (minimum yield strength of 25 ksi).
- Colonial balusters (part 113.1), which are 26" tall, 3/4" diameter (at the ends) x 0.05" thick painted aluminum grade 6063-T6 (minimum yield strength of 25 ksi).
- Baroque balusters (part 110.2), which are 32" tall, 1" wide x 0.19" thick " thick painted aluminum grade 6063-T6 (minimum yield strength of 25 ksi).
- Arc balusters (part 112.2), which are 32.25" tall, 1" wide x 0.19" thick " thick painted aluminum grade 6063-T6 (minimum yield strength of 25 ksi).
- Traditional balusters (part 111.2), which are 32" tall, 1" wide x 1/2" deep x 0.05" wall painted aluminum tubes, grade 6063-T6 (minimum yield strength of 25 ksi).
- Glass Balusters (part 116.1), which are 32" tall and marked with the following: Deckorators Inc. 8mm
 Single-fully tempered Glass
 6 CFR 1201. Part II Standard ANSI Z97.1-1984 (R-1994)
- Deckorators connectors for attachment of the classic and colonial balusters (parts 107.1 and 107.2), and estate balusters (part 108.1). Deckorators fastball connectors (part 66017) for attachment of the classic and colonial balusters.
- Liv Outdoor nylon rail brackets c/w screws for attachment of the vertical rails to the support posts, and the pipe rails to the posts.
- Deckorators aluminum rail (part 101.4), which is 1.5" x 3.5" x 0.075" thick painted aluminum grade 6063-T6 (minimum yield strength of 25 ksi).



806 - 7015 MACLEOD TR. SW, CALGARY, AE



No.	ISSUE / REVISION	YY/MM/DD		

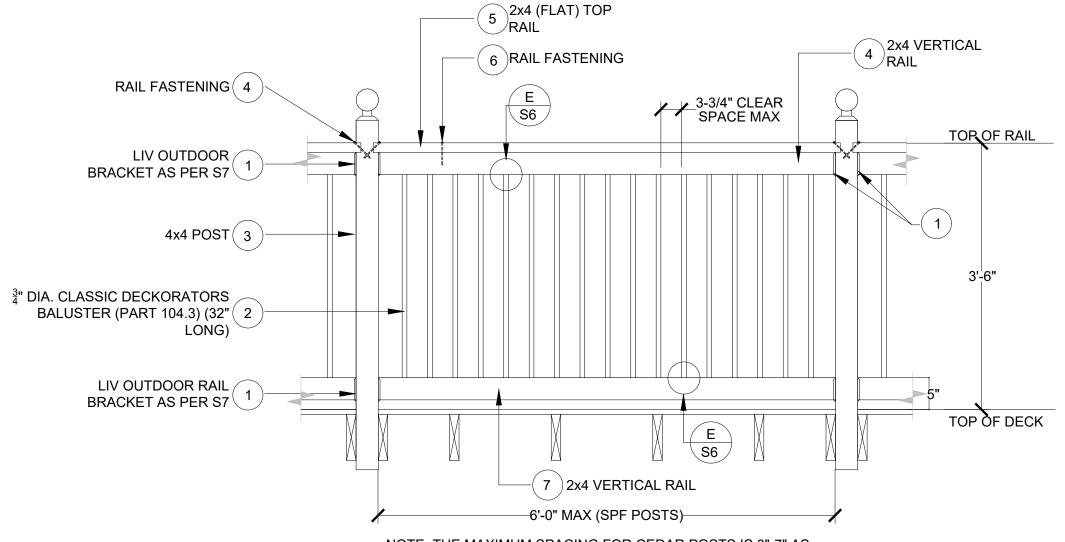
ALL RIGHTS RESERVED, PROPERTY OF MOTUS CONSULT LTD., USE OR REPRODUCTION PROHIBITED WITHOUT PRIOR WRITTEN PERMISSION.

DECKORATORS RAILING SYSTEM

RAILING SYSTEM SPECIFICATIONS

DATE:	23-01-26	DRAWING No:	
SCALE:	NTS	S2	
DESIGNED:			
DRAWN:	JA	PROJECT No:	
REVIEWED:	BB	122055	





NOTE: THE MAXIMUM SPACING FOR CEDAR POSTS IS 3"-7" AS PER SB-7 OF THE ONTARIO BUILDING CODE.

NOTE: ESTATE BALUSTER (PART 114.3) AND ESTATE CONNECTOR (PART 108.1) MAY ALSO BE USED WITH THIS DRAWING.

REFER TO NOTES ON DRAWING S1.





No.	ISSUE / REVISION	YY/MM/DD

ALL RIGHTS RESERVED, PROPERTY OF MOTUS CONSULT LTD., USE OR REPRODUCTION PROHIBITED WITHOUT PRIOR WRITTEN PERMISSION.

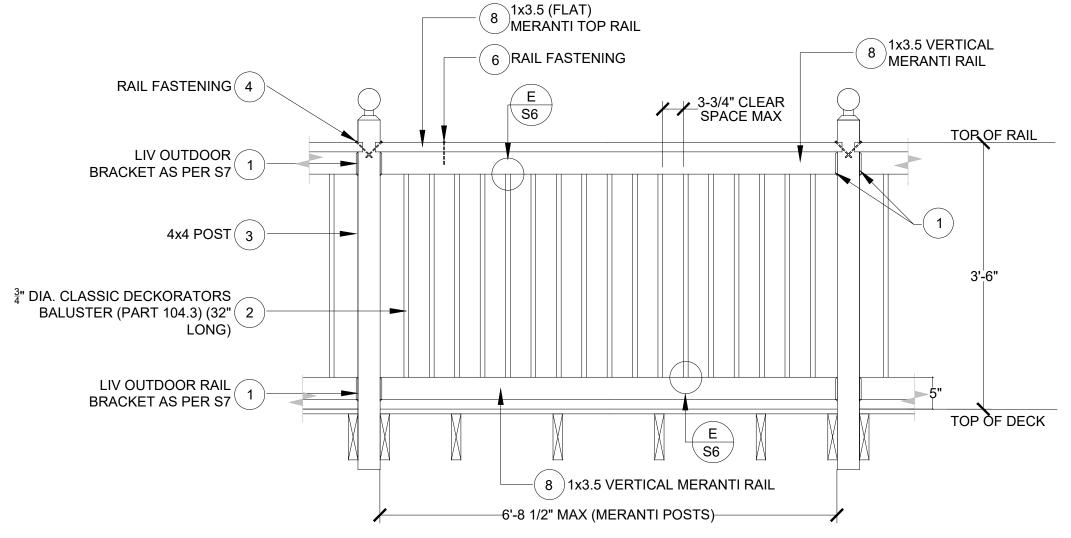
DECKORATORS RAILING SYSTEM

CLASSIC BALUSTER AND RAIL DETAIL

DATE:	23-01-26	DRAWING No:
SCALE:	NTS	S3
DESIGNED:		
DRAWN:	JA	PROJECT No: 122055
REVIEWED:	ВВ	122055

NOTE: DO NOT SCALE FROM DRAWING. ALL DIMENSIONS TO BE OBTAINED AND VERIFIED ON SITE.

PEO CERTIFICATE OF AUTHORIZATION: #100576633



NOTE: THE MAXIMUM SPACING FOR CEDAR POSTS IS 3"-7" AS PER SB-7 OF THE ONTARIO BUILDING CODE.

NOTE: ESTATE BALUSTERS (PART 114.3) AND ESTATE CONNECTOR (PART 108.1) MAY ALSO BE USED WITH THIS DRAWING.

REFER TO NOTES ON DRAWING S1.





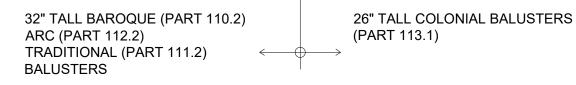
No. ISSUE / REVISION YY/MM/DD

ALL RIGHTS RESERVED, PROPERTY OF MOTUS CONSULT LTD., USE OR REPRODUCTION PROHIBITED WITHOUT PRIOR WRITTEN PERMISSION.

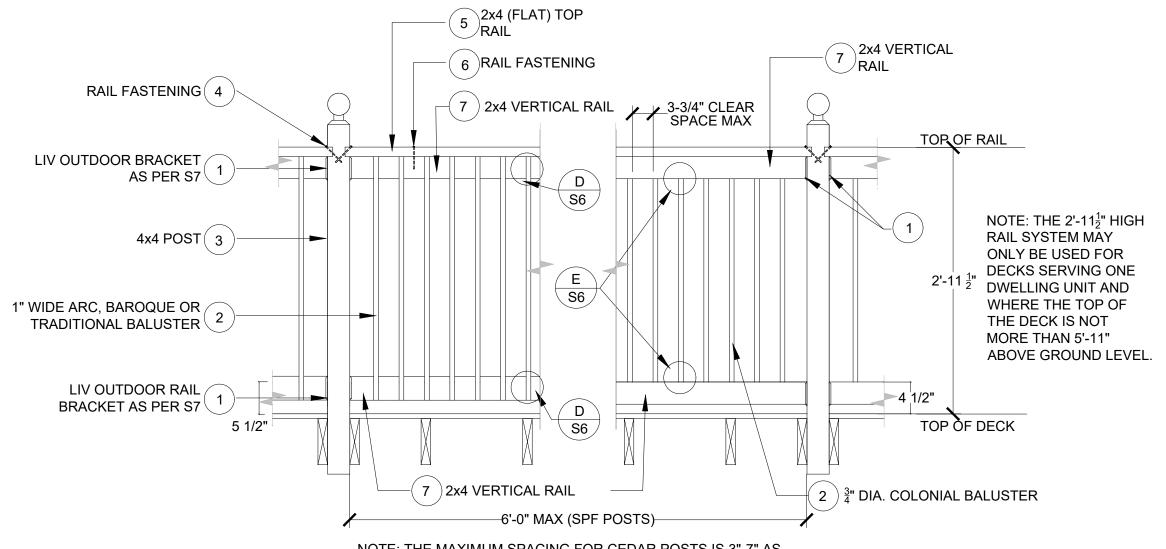
DECKORATORS RAILING SYSTEM

42" GUARD WITH MERANTI RAILS ANDCLASSIC BALUSTERS

DATE:	23-01-26	DRAWING No:
SCALE:	NTS	S4
DESIGNED:		
DRAWN:	JA	PROJECT No:
REVIEWED:	BB	122055







NOTE: THE MAXIMUM SPACING FOR CEDAR POSTS IS 3"-7" AS PER SB-7 OF THE ONTARIO BUILDING CODE.

REFER TO NOTES ON DRAWING S1.



35" GUARD W/ COLONIAL, BAROQUE TRADITIONAL OR ARC BALUSTERS

BALUSTERS AND RAIL DETAILS	
COLONIAL, BAROQUE AND ARC	

ISSUE / REVISION ALL RIGHTS RESERVED, PROPERTY OF MOTUS CONSULT LTD.,

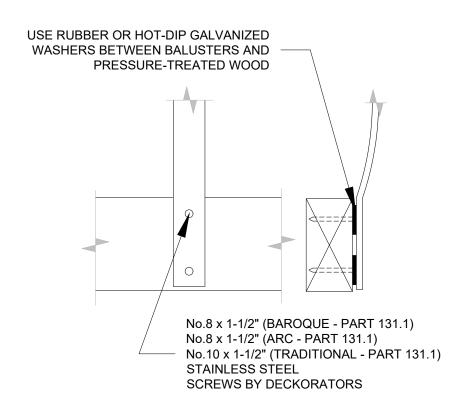
USE OR REPRODUCTION PROHIBITED WITHOUT PRIOR WRITTEN PERMISSION.

DECKORATORS RAILING SYSTEM

DATE:	23-02-25	DRAWING No:
SCALE:	NTS	S5
DESIGNED:		
DRAWN:	JA	PROJECT No:
REVIEWED:	ВВ	122055

NOTE: DO NOT SCALE FROM DRAWING. ALL DIMENSIONS TO BE OBTAINED AND VERIFIED ON SITE.

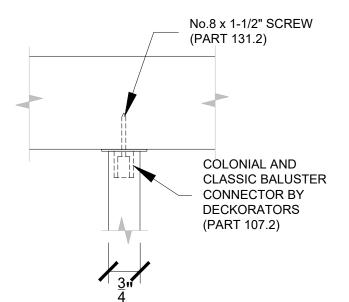


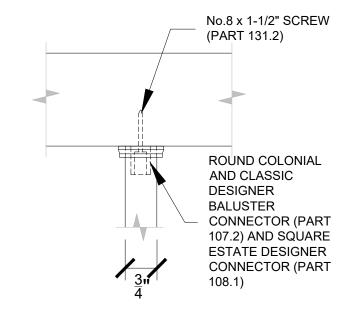


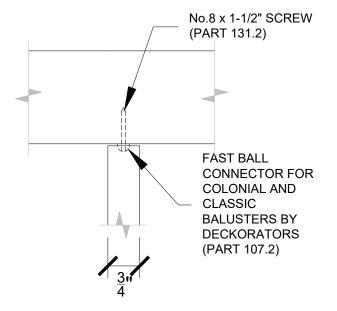
D BAROQUE TRADITIONAL OR ARC CONNECTION

S6 SCALE: NTS

REFER TO NOTES ON DRAWING S1.







E COLONIAL, CLASSIC AND ESTATE CONNECTIONS

SG SCALE: NTS



_			
	No.	ISSUE / REVISION	YY/MM/DD

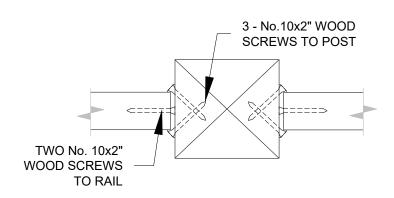
ALL RIGHTS RESERVED, PROPERTY OF MOTUS CONSULT LTD., USE OR REPRODUCTION PROHIBITED WITHOUT PRIOR WRITTEN PERMISSION.

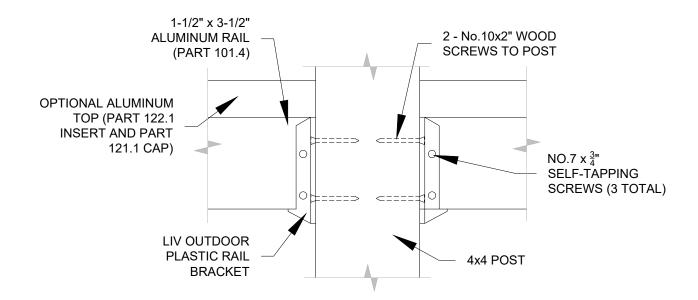
DECKORATORS RAILING SYSTEM

BALUSTERS AND RAIL CONNECTION DETAILS

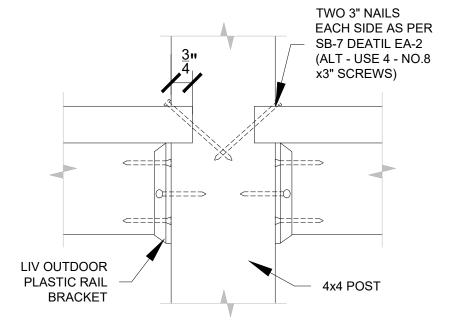
ATE:	23-02-25	DRAWING No:
CALE:	NTS	S6
SIGNED:		
RAWN:	JA	PROJECT No:
VIEWED:	BB	122055

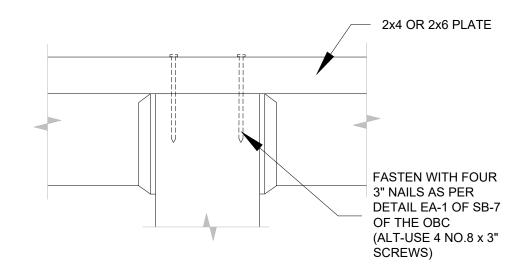
REFER TO NOTES ON DRAWING S1.















REFER TO NOTES ON DRAWING S1.



806 - 7015 MACLEOD TR. SW, CALGARY, AB



No.	ISSUE / REVISION	YY/MM/DD
	No.	No. ISSUE / REVISION

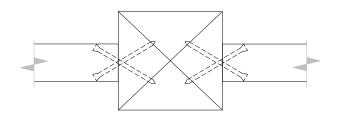
ALL RIGHTS RESERVED, PROPERTY OF MOTUS CONSULT LTD., USE OR REPRODUCTION PROHIBITED WITHOUT PRIOR WRITTEN PERMISSION.

DECKORATORS RAILING SYSTEM

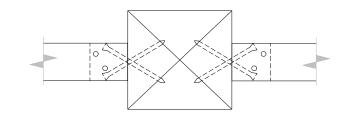
RAIL BRACKET DETAIL

DATE:	23-02-25	DRAWING No:
SCALE:	NTS	S7
DESIGNED:		
DRAWN:	JA	PROJECT No: 122055
REVIEWED:	ВВ	122033

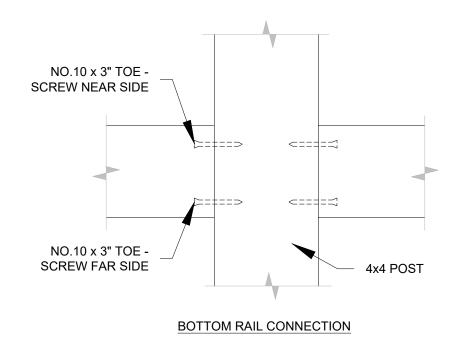




TOP VIEW



TOP RAIL CONNECTION



NO.10 x 3" TOE -PER SB-7 OF THE OBC SCREW EACH SIDE **ELEVATION**

FLAT TOP RAIL

FASTENED TO POST AS

ALTERNATE WOOD RAIL TO POST DETAIL SCALE: NTS

REFER TO NOTES ON DRAWING S1.



No.	ISSUE / REVISION	YY/MM/DD

ALL RIGHTS RESERVED, PROPERTY OF MOTUS CONSULT LTD., USE OR REPRODUCTION PROHIBITED WITHOUT PRIOR WRITTEN PERMISSION.

DECKORATORS RAILING SYSTEM

ALTERNATE RAIL BRACKET DETAIL

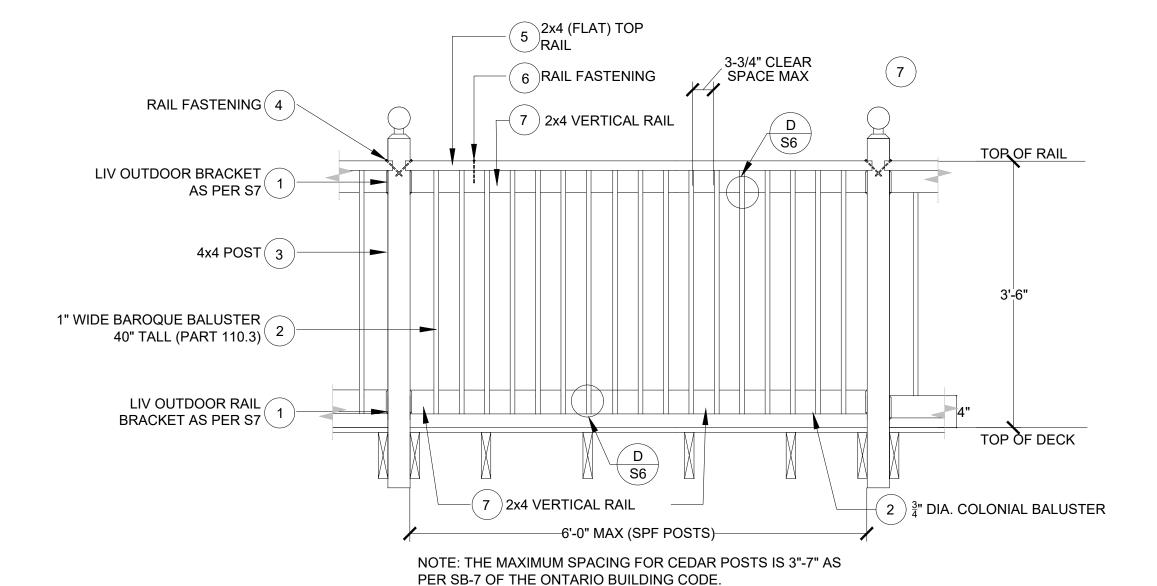
ATE:	23-01-26	DRAWING No:
CALE:	NTS	S8
SIGNED:		
RAWN:	JA	PROJECT No: 122055
VIEWED:	BB	122033

SIMPSON A21

FRAMING ANGLE

(Z-MAX COATING)

C/W NO.8 x 1-1/2" LONG SCREWS



REFER TO NOTES ON DRAWING S1.





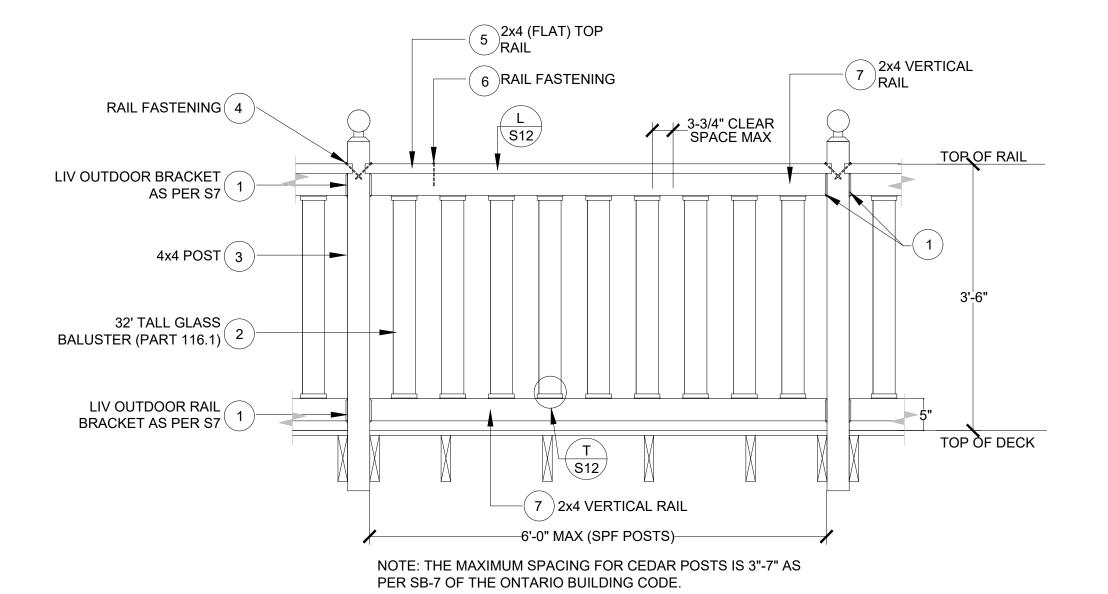
No.	ISSUE / REVISION	YY/MM/DD

ALL RIGHTS RESERVED, PROPERTY OF MOTUS CONSULT LTD., USE OR REPRODUCTION PROHIBITED WITHOUT PRIOR WRITTEN PERMISSION.

DECKORATORS RAILING SYSTEM

42" HIGH GUARD WITH BAROQUE BALUSTERS

DATE:	23-01-26	DRAWING No:
GCALE:	NTS	S9
DESIGNED:		
DRAWN:	JA	PROJECT No:
REVIEWED:	BB	122055



REFER TO NOTES ON DRAWING S1.





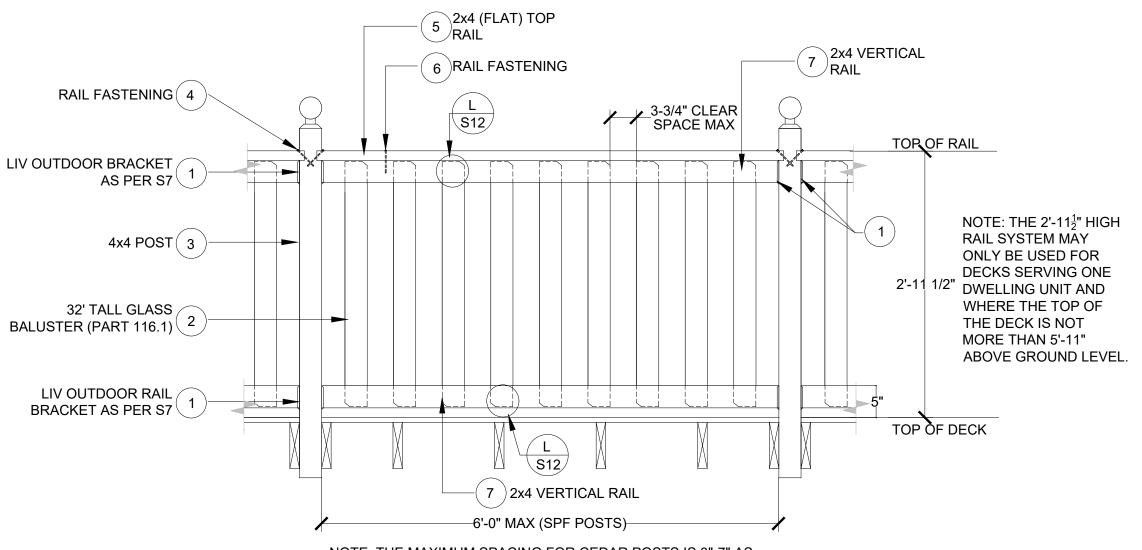
No.	ISSUE / REVISION	YY/MM/DI

ALL RIGHTS RESERVED, PROPERTY OF MOTUS CONSULT LTD., USE OR REPRODUCTION PROHIBITED WITHOUT PRIOR WRITTEN PERMISSION.

DECKORATORS RAILING SYSTEM

42" HIGH GUARD WITH GLASS BALUSTERS

DATE:	23-01-26	DRAWING No:
SCALE:	NTS	S10
DESIGNED:		
DRAWN:	JA	PROJECT No: 122055
REVIEWED:	BB	122033



NOTE: THE MAXIMUM SPACING FOR CEDAR POSTS IS 3"-7" AS PER SB-7 OF THE ONTARIO BUILDING CODE.

REFER TO NOTES ON DRAWING S1.





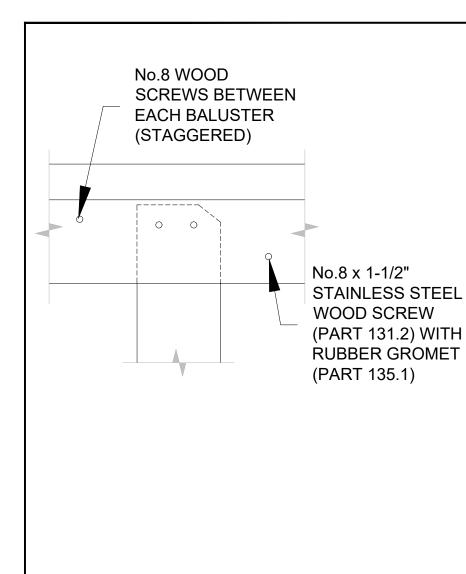
No.	ISSUE / REVISION	YY/MM/DD

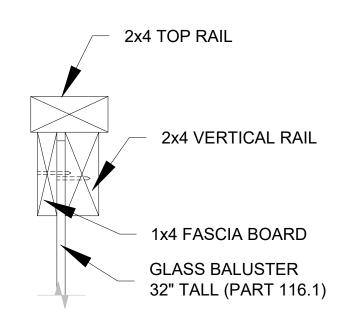
ALL RIGHTS RESERVED, PROPERTY OF MOTUS CONSULT LTD., USE OR REPRODUCTION PROHIBITED WITHOUT PRIOR WRITTEN PERMISSION.

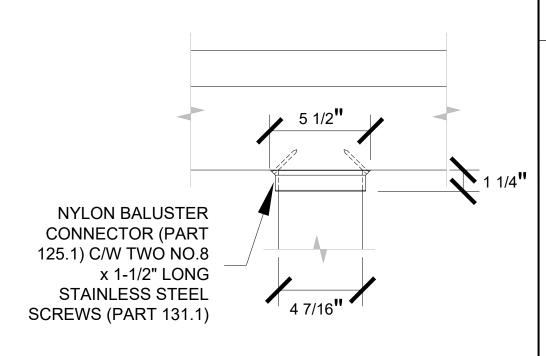
DECKORATORS RAILING SYSTEM

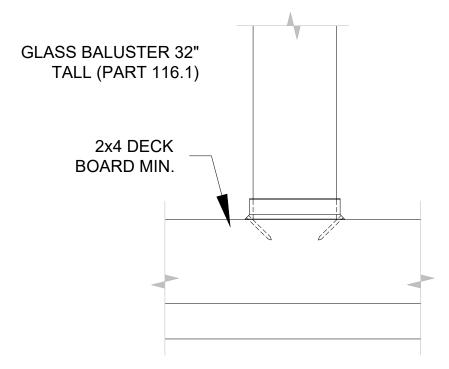
35" HIGH GUARD WITH GLASS BALUSTERS

DATE:	23-01-26	DRAWING No:
SCALE:	NTS	S11
DESIGNED:		
DRAWN:	JA	PROJECT No:
REVIEWED:	BB	122055










ALT GLASS BALUSTER CONNECTION

SCALE: NTS





ISSUE / REVISION

ALL RIGHTS RESERVED, PROPERTY OF MOTUS CONSULT LTD., USE OR REPRODUCTION PROHIBITED WITHOUT PRIOR WRITTEN PERMISSION.

DECKORATORS RAILING SYSTEM

806 - 7015 MACLEOD TR. SW, CALGARY, AE

DATE:	23-01-26	DRAWING No:
GCALE:	NTS	S12
DESIGNED:		012
DRAWN:	JA	PROJECT No:
REVIEWED:	ВВ	122055

L GLASS BALUSTER CONNECTION
S12 SCALE: NTS

0 0

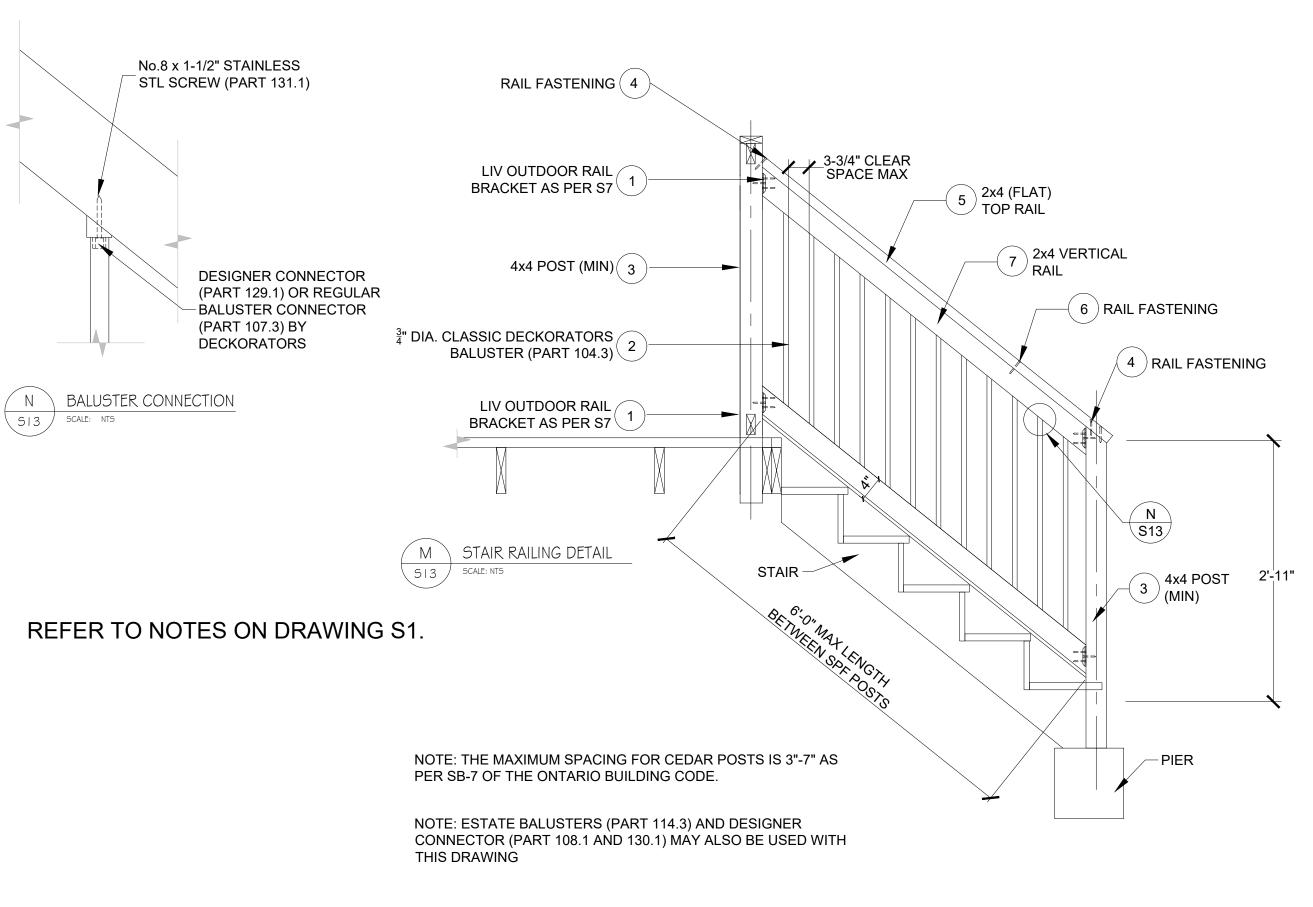
REFER TO NOTES ON DRAWING S1.

REFER TO NOTES ON DRAWING

NOTE: DO NOT SCALE FROM DRAWING, ALL DIMENSIONS TO BE OBTAINED AND VERIFIED ON SITE.

0

PEO CERTIFICATE OF AUTHORIZATION: #100576633







No.	ISSUE / REVISION	YY/MM/DD

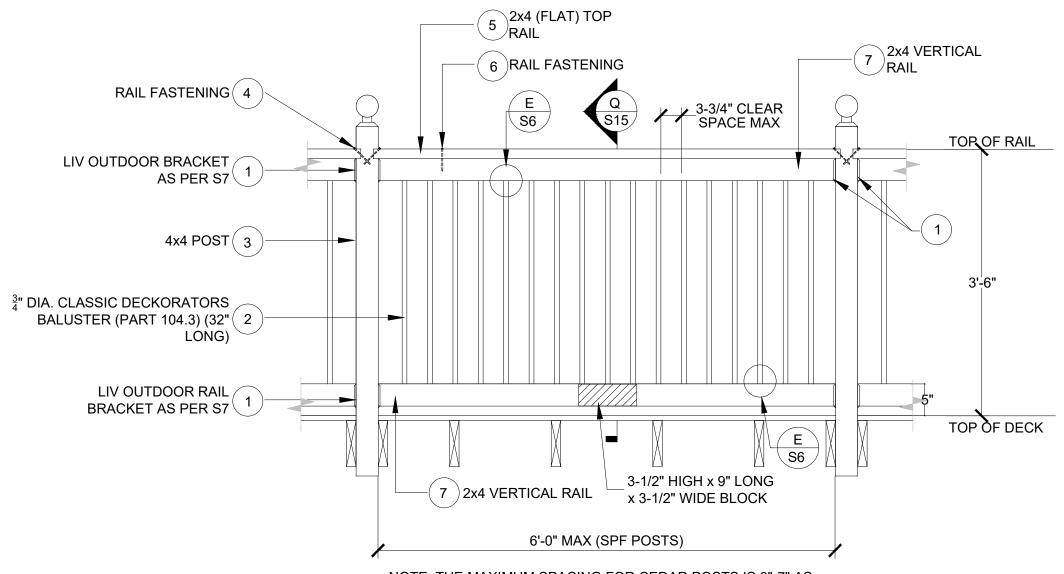
ALL RIGHTS RESERVED, PROPERTY OF MOTUS CONSULT LTD., USE OR REPRODUCTION PROHIBITED WITHOUT PRIOR WRITTEN PERMISSION.

DECKORATORS RAILING SYSTEM

STAIR RAILING DETAIL

DATE:	23-01-26	DRAWING No:	
SCALE:	NTS	S13	
DESIGNED:			
DRAWN:	JA	PROJECT No: 122055	
REVIEWED:	ВВ		





NOTE: THE MAXIMUM SPACING FOR CEDAR POSTS IS 3"-7" AS PER SB-7 OF THE ONTARIO BUILDING CODE.

NOTE: ESTATE BALUSTERS (PART 114.3) AND ESTATE CONNECTOR (PART 108.1) MAY ALSO BE USED WITH THIS DRAWING



REFER TO NOTES ON DRAWING S1.



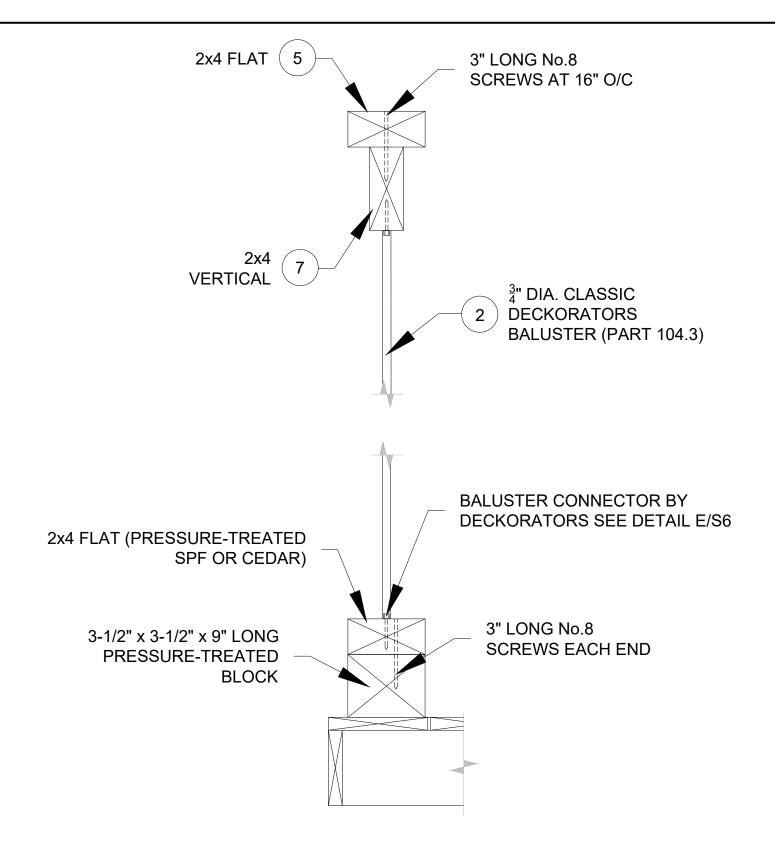
No.	ISSUE / REVISION	YY/MM/DD
		<u> </u>

ALL RIGHTS RESERVED, PROPERTY OF MOTUS CONSULT LTD., USE OR REPRODUCTION PROHIBITED WITHOUT PRIOR WRITTEN PERMISSION.

DECKORATORS RAILING SYSTEM

ALTERNATE 42" GUARD WITH 3-1/2" SPACE AT BOTTOM

DATE:	23-01-26	DRAWING No:	
SCALE:	NTS	S14	
DESIGNED:			
DRAWN:	JA	PROJECT No: 122055	
REVIEWED:	ВВ		



NOTE: ESTATE BALUSTERS (PART 114.3) AND ESTATE CONNECTOR (PART 108.1) MAY ALSO BE USED WITH THIS DRAWING.

REFER TO NOTES ON DRAWING S1.





806 - 7015 MACLEOD TR. SW, CALGARY, AB



No.	ISSUE / REVISION	YY/MM/DD
ALL RIGHTS RESERVED, PROPERTY OF MOTUS CONSULT LTD., USE OR REPRODUCTION PROHIBITED WITHOUT PRIOR WRITTEN PERMISSION.		

DECKORATORS RAILING SYSTEM

ALTERNATE CLASSIC BALUSTER AND RAIL DETAIL

DATE:	23-01-26	DRAWING No:	
SCALE:	NTS	S15	
DESIGNED:			
DRAWN:	JA	PROJECT No:	
REVIEWED:	BB	122055	